

#### cambridge.org/ags

### Crops and Soils Research Paper

Cite this article: Mphande W, Farrell AD, Vickers LH, Grove IG, Kettlewell PS (2024). Yield improvement with antitranspirant application in droughted wheat associated with both reduced transpiration and reduced abscisic acid. *The Journal of Agricultural Science* **162**, 33–45. https://doi.org/10.1017/S0021859624000157

Received: 15 August 2022 Revised: 22 January 2024 Accepted: 1 February 2024

First published online: 19 February 2024

#### Keywords

ABA biosynthesis inhibition; drought mitigation; reproductive-stage drought; vapour gard; water deficit

#### Corresponding author:

W. Mphande;

Email: wmphande@mu.ac.zm

© The Author(s), 2024. Published by Cambridge University Press. This is an Open Access article, distributed under the terms of the Creative Commons Attribution licence (http://creativecommons.org/licenses/by/4.0/), which permits unrestricted re-use, distribution and reproduction, provided the original article is properly cited.



## Check for updates

# Yield improvement with antitranspirant application in droughted wheat associated with both reduced transpiration and reduced abscisic acid

W. Mphande<sup>1,3</sup> , A. D. Farrell<sup>2</sup>, L. H. Vickers<sup>3</sup>, I. G. Grove<sup>3</sup> and P. S. Kettlewell<sup>3</sup>

<sup>1</sup>Department of Agricultural Biotechnology and Biosciences, School of Agriculture and Natural Resources, Mulungushi University, Kabwe, Zambia; <sup>2</sup>Department of Life Sciences, The University of The West Indies, St. Augustine, Trinidad and Tobago and <sup>3</sup>Drought Mitigation Group, Agriculture and Environment Department, Harper Adams University, Newport, UK

#### **Abstract**

In Mediterranean-type climates, terminal drought induces grain yield losses in wheat. Antitranspirants can reduce the impacts of terminal drought and improve yield, but the mechanisms involved are not fully understood. Among other impacts, drought elevates endogenous abscisic acid (ABA) concentration. Here, the effectiveness of a film antitranspirant (di-1-p-menthene) was studied in relation to plant water status and spike ABA. The objective was to determine whether drought amelioration with di-1-p-menthene was solely mediated through a reduction in ABA by comparing its effects to that of fluridone (an ABA inhibitor). The treatments were assessed in a randomized complete block design in two field experiments in spring and summer of 2020, with six and eight replicate blocks, respectively, at Harper Adams University, UK, to compare their effects on spike ABA, gas exchange and agronomic traits under progressive drought conditions. Di-1-p-menthene was applied at 1 l/ha; and fluridone at 10, 20 and 50 µM concentrations, at flag leaf emergence, growth stage 37 (GS37). Drought increased spike ABA and downregulated photosynthesis. Di-1-p-menthene and fluridone at some concentrations, reduced spike ABA and photosynthesis. Di-1-p-menthene suppressed transpiration and spike ABA, each by 21% but increased grain yield by 27%. In contrast, although fluridone (at 10 and 50 µM) also reduced spike ABA (by 16%), overall, it did not alter transpiration or grain yield. The results suggest that yield improvement with di-1-p-methene is mediated through mechanisms that involve conservation of plant water linked to reduced transpiration, with inhibition of spike ABA playing a secondary role.

#### Introduction

Wheat is commonly grown in rain-fed systems, where water supply limits production, often restricting potential yield by over 50% (Monneveux *et al.*, 2012). Among the regions with inadequate rainfall are Mediterranean-type climates, which are characterized by terminal drought – protracted water deficit during the crop's reproductive development stages (Tigkas and Tsakiris, 2015; Carter *et al.*, 2019). Besides reducing grain yield, terminal drought undermines grain quality (Sattar *et al.*, 2020). Climate change is expected to worsen the impact of drought on wheat, with changes in the location and frequency of dry periods (Bezner Kerr *et al.*, 2022). Climate change adaptation requires techniques to improve crop production under drought (Daryanto *et al.*, 2017). One such agronomic tactic is the use of antitranspirants – substances that are applied on leaves to reduce transpiration with a view to improving the plant water status and crop productivity (Mphande *et al.*, 2020; Kociecka *et al.*, 2023).

Antitranspirants are grouped into three classes, based on their mode of action, as metabolic antitranspirants, reflective antitranspirants and film antitranspirants (Mphande *et al.*, 2023). Metabolic antitranspirants, also known as stomata-closing antitranspirants, for example, exogenous abscisic acid (ABA), chitosan and fulvic acid, reduce transpiration by acting on guard cells to induce stomatal closure. Reflective antitranspirants (e.g., kaolin, calcium carbonate and magnesium silicate) reflect sunlight to lower the heat energy balance of the leaf and hence reduce water loss. Finally, film antitranspirants physically block stomata to reduce loss of water vapour from the plant (Xiang *et al.*, 2022). Di-1-*p*-methene and acrylic polymers are examples of film antitranspirants (Allen and Allen, 2021). Plant oils have also been shown to be effective film antitranspirants. For example, a study done by de Godoi and Kettlewell (2023) found sunflower oil to be as effective as di-1-*p*-methene in reducing transpiration. Antitranspirants are being used commercially in horticulture, but the high cost has limited their use in arable crops (Mphande *et al.*, 2023).

Nonetheless, the drought ameliorative potential of antitranspirants has been established in a wide range of crops, for example, rapeseed oil (Xiang et al., 2023), soya beans (Javan et al., 2013), sugar beet (Makhlouf et al., 2022) and wheat (Kettlewell et al., 2010; Ouerghi et al., 2014). However, the ameliorative mechanisms involved have not been fully characterized. The direct effect of antitranspirants is to reduce transpiration and improve plant water status under drought conditions by blocking or closing stomata (Mphande et al., 2020), but an indirect effect is to reduce drought stress responses – including the production of ABA (Mphande et al., 2021).

It is known that drought stress elevates the concentration of endogenous ABA, and that the hormone is associated with reduced reproductive development and yield (Lamin-Samu et al., 2021). Among the effects of elevated ABA concentration on reproductive development are suppression of anther development and increased pollen sterility (Yu et al., 2019; Wang et al., 2020). Pollen sterility is related to reduced starch availability due to repression of the cell wall invertase gene TaIVR1 in drought-stressed anthers, which is induced by elevated endogenous ABA (Ji et al., 2011; Yu et al., 2019). Genotypes that are more tolerant to drought stress have been found to accumulate lower levels of ABA and sustain higher grain number and yield than their more sensitive counterparts (Dong et al., 2017). In addition, tolerant genotypes are resilient in maintaining grain quality parameters under moderate drought conditions (Ozturk et al., 2021). This is because drought-tolerant genotypes have higher ABA catabolism (Ji et al., 2011). In drought sensitive genotypes, grain protein content can be significantly increased with negative rheological implications on bread wheat (Ozturk et al., 2021; Yang et al., 2023). Thus, there is evidence suggesting that ABA may be responsible for loss of crop yield and grain quality during drought (e.g., reproductive organ abortion in chickpeas [Pang et al., 2017], suppression of seed set in maize [Setter et al., 2001] and wheat [Bheemanahalli et al., 2020]).

In a recent study, Mphande et al. (2021) reported that di-1-pmenthene (DpM), a film antitranspirant, induced yield improvement in spring wheat and that this was associated with reduced endogenous ABA. Here, the extent to which drought-induced yield losses were driven by changes in ABA was tested by independently manipulating water status and ABA through the use of a film antitranspirant, exogenous ABA and fluridone (1-methyl-3-phenyl-5-[3-(trifluoromethyl)phenyl]-4(1H)-pyridinone), an ABA-inhibitor. Therefore, the objective of the current study was to determine whether drought mitigation with the film antitranspirant (di-1-p-menthene) was solely mediated through the reduction of spike ABA. It was hypothesized that DpM improved yield of droughted spring wheat, at least in part, by downregulating the concentration of endogenous spike ABA. A combination of treatments was used to test the hypothesis in field-grown plants. DpM was used to reduce water loss and spike ABA concentration; while application of fluridone was used to reduce the accumulation of spike ABA. The application of exogenous ABA was used to increase spike ABA. The effects of these products on physiological and agronomic traits were compared including relative water content (RWC), photosynthesis, transpiration, yield and yield components.

#### Materials and methods

#### Experimental site description

Two separate field experiments, one in spring and another in summer, were conducted in 2020 at the Birds' Nest Field,

Harper Adams University, Shropshire, UK (52°46′N, 2°25′W, 70 m a.s.l.). The soil textural classification at the site was determined to be a sandy loam (62% sand, 21% silt and 17% clay) in the top 60 cm. The field capacity (FC) and permanent wilting point (PWP) were determined using the pressure plate method as 19 and 9% (volumetric water content, VWC), respectively. This means that the plant available water (PAW) was 10%. To simulate a Mediterranean-type climate, polythene rain shelters (approximately 26 by 8 m in size) were used. The land was watered to FC before ploughing, and the plants were grown under stored soil moisture. The experimental plots were all under progressive drought, which was sustained until crop maturity and harvest (to simulate terminal water deficit – with no rainfall during the reproductive growth stages).

#### Experimental design and treatments

The experiments were arranged in a randomized complete block design, with all blocks maintained under terminal drought. There were four treatments per block. In the spring experiment, these were the control (hereafter referred to as 'Water'; was the spray application of water equivalent to the water volume used for the other treatments, i.e., 200 l water/ha), DpM at 1 l/ha, fluridone at a concentration of 10 µM (designated as F10) and a combination of DpM and 100 µM exogenous ABA (DpM + ABA). The experimental unit size was 1.0 by 1.5 m with four plots per block and six replicate blocks. In summer, the treatments included Water, DpM and two dose rates of fluridone (at 20 and 50 µM, designated as F20 and F50, respectively). The increase in the fluridone level used in the summer experiment was implemented to allow a fuller assessment of this spray. The plot dimensions were 1.2 by 1.2 m with four plots per block and eight replicate blocks. Treatments were randomly assigned to experimental units using GenStat 20th Edition (VSN International, Hemel Hempstead, UK). A set of benchmark plots was included within each rain shelter to provide a well-watered reference point, these were manually irrigated to FC throughout the season. The benchmark plots did not receive any of the experimental sprays (outlined above) but provided a reference point illustrating the potential performance of unstressed, untreated plants at the site. Benchmark plots were located at the end of the rain shelters (not at random) to eliminate the possibility of water movement to the droughted plots. As such, the benchmark plots could not be included in the statistical design or analysis but are herein presented alongside the other data as a reference point.

#### Plant establishment

Primary tillage was done using a two-furrow Kverneland tractor-drawn plough (Kverneland Group, UK Ltd). Secondary tillage using a rotary harrow (Lely UK, Cambourne), followed immediately after. This was particularly necessary for the benchmark plots which were under irrigation throughout the growing seasons. Nitrogen was applied at a rate of 100 kg N/ha, just after primary tillage, but before harrowing to incorporate the fertilizer, in accordance with fertilizer recommendations.

A spring wheat variety, Chilham (supplied by KWS UK Ltd), dressed with the fungicide (active substance 40 g/l tefluthrin plus 10 g/l fludioxonil), was sown by hand drilling in both spring and summer. Hand-drilling was required to ensure comparable sowing rates between plots and experiments. The seed rate was 400 seeds/m², and with the germination and establishment

percentages being 99 and 90%, respectively, the target plant population was  $\sim$ 356 plants/m<sup>2</sup>. The amount of seed sown per plot was determined by weight after counting the number of seeds in weighed subsamples picked from the seedlot.

A herbicide mixture of 143 g/kg metsulfuron-methyl, 143 g/kg tribenuron-methyl and 600 g/l mecoprop-P was applied in the morning at 10:00 h to control young weeds and when the crop was at GS23. The solution was prepared by dissolving 42 mg of each of metsulfuron-methyl and tribenuron-methyl and 20 ml of mecoprop-P in two litres (21) of water.

#### Experimental spray application

The chemical sprays were applied onto the plants at Zadoks *et al.* (1974) crop growth stage 37 (GS37) using Hypro flat fan nozzles (110° at a pressure of 2.0 bars) mounted on a hand-held boom sprayer (Lunch Box Sprayer, Trials Equipment (UK) Ltd, Essex CM7 4EH), with the water volume equivalent of 200 l/ha. In a previous experiment, Mphande *et al.* (2021) found that the highest yield response to DpM application under drought of the spring wheat genotype being studied was at GS37, hence the selection of this growth stage. For spray application and endogenous ABA sampling dates, see Table SI-1 in the supplementary information file.

#### Data collection and analysis

#### Meteorological data

Temperature and relative humidity inside the rain shelters were monitored using *Tinytag View 2* (Gemini Data Loggers UK Ltd, Chichester, England) data loggers. The mean daily values were calculated, and graphs plotted (Fig. SI-1).

#### Soil moisture

Soil moisture content in the top 60 cm was determined using a Time Domain Reflectometry (TDR) probe (TRIME-TDR, IMKO Micromodultechnik GmbH, Ettlingen, Germany). TDR access tubes were inserted into the soil just after sowing. Soil moisture was monitored at regular intervals from 42 DAP (GS31) in spring and 26 DAP (GS24) in summer (Fig. 1) and ended at GS87 (physiological maturity), which was 123 DAP and 97 DAP in spring and summer, respectively. Readings were recorded as volumetric water content (%).

#### Endogenous abscisic acid concentrations

To determine the effects of drought and spray applications on endogenous ABA concentration, three spikes were taken from randomly selected wheat plants and placed into plastic tubes at GS68 (Table SI-1), these were immediately flash frozen in liquid nitrogen contained in a Dewar flask. Samples were then stored at  $-80^{\circ}$ C, according to the ABA ELISA protocol. The assay was performed using Cusabio ABA ELISA protocol, code CSB-E09159Pl, found at <a href="http://www.cusabio.com">http://www.cusabio.com</a>, whose detection range was 0.156–10 µg/ml.

#### Gas exchange

Net photosynthesis, transpiration and leaf temperature were measured simultaneously using an infrared gas analyser (LC *pro-SD*, ADC BioScientific Ltd, England) on dates indicated in Table SI-2. The photosynthetic photon flux density (PPFD) was set to  $1500 \, \mu \text{mol/m}^2/\text{s}$ . Measurements were carried out on a minimum of three fully expanded flag leaves per plot. This was done

between 10:00 am and 2:00 pm, which is within the time stomata are fully open and conductance is highest (Correia *et al.*, 1997; Grassi *et al.*, 2009). Readings were logged when the system reached a steady state, which on average was after five minutes.

#### Relative water content

To determine the effect of drought on plant water status, determination of RWC was included in the summer experiment. RWC was determined according to the method described by Mullan and Pietragalla (2012) and calculated according to the mathematical expression: RWC (%) = [(FW - DW)/(TW)]DW)] × 100, where FW, DW and TW represent the fresh weight, oven-dry weight and turgid weight of the leaf, respectively. To allow leaves to attain turgidity, which was not achievable using the Mullan and Pietragalla (2012) method, the protocol was modified by making several incisions in each leaf lamina, about 30 mm apart. The incisions were made from one side, across the midrib and close to the other margin, to allow for better absorption of water. The leaves were then incubated in distilled water under light at room temperature for 18 h before refrigeration at 4°C for 24 h. Due to restrictions associated with the COVID-19 pandemic, RWC sampling in spring was not done but in summer (Table SI-2) only.

#### Yield and yield components

Data on fertile spike density, grain number per m<sup>2</sup>, fertile tillers per plant (tillering ratio), grain number per spike, thousand grain weight (TGW) and grain yield per hectare were collected and/or calculated. Determination of fertile spike density per m<sup>2</sup> and number of fertile tillers per spike were done at physiological maturity (GS87). Fertile spike density per m<sup>2</sup> was determined by counting grain-bearing spikes in three random samples per plot, using a 33 × 33 cm quadrat. Spikes bearing one or more grains were counted as fertile. The number of fertile tillers per plant was determined by systematically sampling 20 plants per plot (following a 'W' or 'M' pattern across a plot) away from the borders and counting the number of grain-bearing tillers per plant in the sample. Grain number per spike was also determined using systematic sampling, like for tillers, to obtain 10 main spikes and 10 primary tiller spikes. After harvesting (at GS97), the crops were oven-dried at 65°C to enhance threshing efficiency. For bulk samples, an electrical threshing machine (F. Walter & H. Wintersteiger KG, Austria) was used, but smaller samples (for determining the number of grains per spike) were threshed and counted manually. TGW was obtained by weighing 40 g of grain oven-dried at 105°C, as described by Sylvester-Bradley et al. (1985). Samples for TGW were collected from the bulk grain of each plot and counted manually. The number of grains in this weight, minus the weight of broken grain, was also used in the calculation of number of grains per m<sup>2</sup> (Moeller and Rebetzke, 2017). Finally, grain yield per plot was determined by bulking and weighing all grain oven-dried at 105°C for each sample.

#### Statistical analyses

Analysis of variances (ANOVA) of endogenous ABA concentration, gas exchange, RWC and yield and yield components were performed using GenStat 20th Edition (VSN International Hemel Hempstead, UK) to determine any statistically significant differences between the spray treatments (at 5% significance). *Post hoc* analysis was done with the Tukey test (at 5%

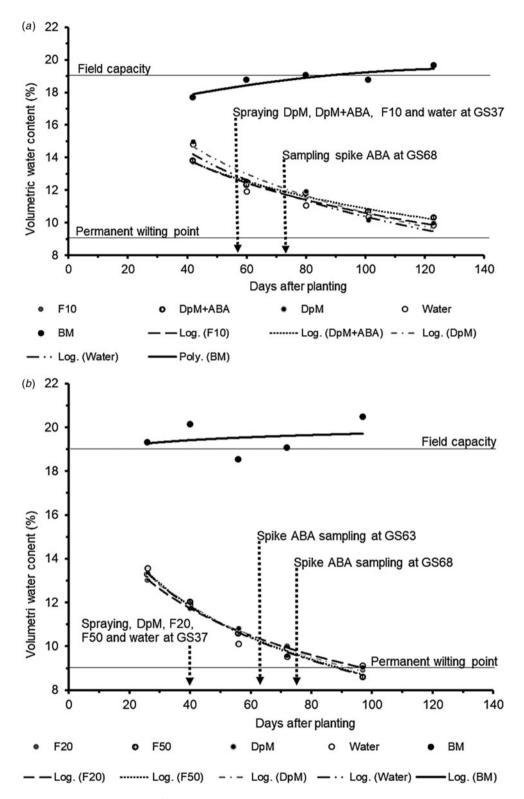


Figure 1. Changes in soil moisture content between 42 days after planting (DAP, growth stage 31, GS31) and 123 DAP (GS87) in spring (a); and 26 DAP (GS24) and 97 DAP (GS87) in summer (b). DpM, DpM + ABA, F10, F20 and F50 stand for di-1-*p*-menthene, a mixture of di-1-*p*-menthene and abscisic acid, and fluridone concentrations at 10, 20 and 50 μM, respectively. BM indicates the benchmark plots which were fully irrigated throughout the growing period. Arrows mark days after planting when spray types were applied, and spike abscisic acid (ABA) sampled.

significance). Relationships between ABA and yield and yield components were analysed using simple linear regression. Multiple regression analysis was used to investigate spike ABA and transpiration as explanatory variates against yield and yield

components, with season as the grouping factor. Due to a strong collinearity between spike ABA and transpiration (r = 0.93), a simple linear regression was used. Accumulated analysis of variance showed that the grouping factor was not significant for

any response variate. Only one interaction factor, number of tillers per plant  $\times$  spike ABA, was significant showing a weak interaction (P=0.045), compared to the stronger explanatory variate effect (P<0.001). All the data were therefore best fitted with a common regression line. Curve and model fitting were performed using Microsoft Excel, but with constants in the models generated from GenStat (as the values in Microsoft Excel were slightly inflated).

#### **Results**

Temperature, relative humidity and vapour pressure deficit

The mean daily temperature inside the rain shelters between the day of planting and attainment of physiological maturity (GS87) for summer was significantly greater (P < 0.001) than for spring (Fig. SI-1, a). The minimum and maximum temperatures were 2.6 and 20.2°C in spring and 9.4 and 28.9°C in summer, respectively. The average mean daily temperature for spring was 14.9°C, while for summer it was 19.6°C. For relative humidity, the converse was true, with spring having a significantly higher (P < 0.001) mean daily value, 80.2%, than summer, 73.5% (Fig. SI-1, b). The minimum and maximum relative humidity were 65.4 and 96.4% in spring and 52.8 and 100% in summer, respectively. The vapour pressure deficit inside the rain shelters was significantly higher (P < 0.001) in summer than in spring. During the growing seasons, the mean daily vapour pressure deficit for spring and summer were 0.322 and 0.531 kPa, respectively. The vapour pressure deficit graph (see supplementary information, Fig. SI-2) followed a similar trend to the temperature graph.

#### Soil moisture

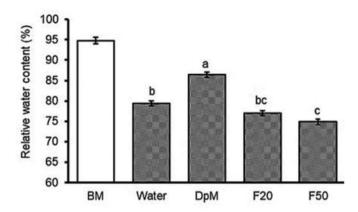
Soil moisture readings (%VWC) were taken at five different times between GS31 and GS87 in spring; and GS24 and GS87 in summer. In spring, soil moisture declined from 14.3%, at 42 DAP, to 10%, at 123 DAP, which was just above the pre-determined PWP (Fig. 1). The readings in summer were 13.3%, at 26 DAP and 8.92% at 97 DAP, this was slightly below PWP. At GS37, when the chemical treatments were sprayed, in spring, the PAW was depleted by 60% approximately; and in summer by 72%. At physiological maturity (GS87), 90% of PAW was depleted in the spring experiment, and 110% (10% lower than the predetermined PWP) of PAW was depleted in the summer experiment. Benchmark plots were kept between 17.7% and 20.4%, close to the FC.

#### Relative water content

In the summer experiment, the RWC of droughted and well-watered plants was determined (Fig. 2). Compared with the water-sprayed plants, DpM increased RWC while F50 depressed it, but F20 had no significant effect.

#### Spike abscisic acid

Drought increased spike ABA concentration by an average of 55% for the two seasons. The increase in summer (57%) was slightly greater than in spring (53%). Comparing the seasonal difference for the water-sprayed treatment, the accumulation was more than twofold greater in summer than in spring (Fig. 3). In spring, application of F10 and DpM significantly curtailed the



**Figure 2.** Spray type effects on wheat leaf relative water content under progressive drought in summer (P < 0.001) at GS73. DpM, F20 and F50 stand for di-1-p-menthene, a combination of di-1-p-menthene and abscisic acid and fluridone concentrations at 20 and 50  $\mu$ M, respectively. Error bars are common standard errors of means from the ANOVA table. Different letters indicate significant differences between spray treatments (Tukey test; P < 0.05). BM indicates the benchmark plots which were fully irrigated throughout and were not included as treatments in the ANOVA. No relative water content data was collected in spring due to logistical restrictions associated with the COVID-19 pandemic.

accumulation of spike ABA by the same percentage (25%). In summer, DpM and F50 reduced the ABA concentration by 25 and 23%, respectively. Fluridone at the lowest concentration (F10) used in spring was more effective in suppressing the accumulation of spike ABA than at the greater concentrations in summer. The DpM + ABA treatment was not significantly different from the water-sprayed or the DpM-sprayed treatments, but intermediate between them. For information on spike ABA at GS54, see Fig. SI-3 in the supplementary information file.

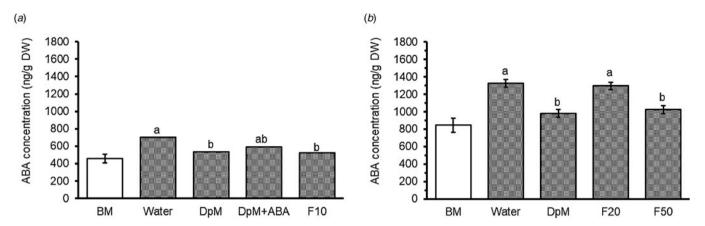
#### Gas exchange

Drought stress reduced transpiration rates in spring and in summer by 17 and 23%, respectively (Fig. 4). Di-1-p-menthene further significantly suppressed transpiration in spring and in summer, by an average of 21%. The application of fluridone had no significant effect on transpiration compared to watersprayed plants, although at the higher concentration fluridone increased transpiration above that of the water-sprayed plants at 11 days after spraying (Fig. SI-4). Surprisingly, the application of DpM + ABA resulted in significantly higher transpiration compared to DpM alone, with transpiration similar to water-sprayed plants (Fig. 4).

Drought consistently reduced net photosynthesis, particularly in summer. Application of DpM in spring and DpM, F20 and F50 in summer further reduced net photosynthesis, significantly (Fig. 5). Di-1-*p*-menthene was the most potent spray type in suppressing photosynthetic activity at GS73.

#### Yield and yield components

All yield component quantities in spring were higher than in summer (Tables 1 to 3). Drought reduced all yield components except the number of grains per spike in spring and the thousand grain weight in both seasons. Compared to the benchmark plots, drought reduced the number of fertile tillers per plant (74%), fertile spike density (54%), grains per m² (63%) and yield (42%). Plants in spring developed fertile secondary tillers in all plots



**Figure 3.** Spray type effects on wheat spike abscisic acid (ABA) concentration under progressive drought in (a) spring (P = 0.017) at GS68 and (b) summer (P < 0.001) at GS68. DpM, DpM + ABA, F10, F20 and F50 stand for di-1-p-menthene, a mixture of di-1-p-menthene and exogenous abscisic acid and fluridone concentrations at 10, 20 and 50 μM, respectively. Error bars are common standard errors of means from the ANOVA table. Different letters indicate significant differences between spray treatments (Tukey test; P < 0.05). BM stands for the benchmark plots which were fully irrigated throughout and were not included as treatments in the ANOVA. Figure 3(a) was constructed from back transformed data; the spray type means on the natural log scale in the order water, fluridone at a concentration of 10 μM (F10), di-1-p-menthene (DpM), and DpM + ABA being 6.55, 6.26, 6.29 and 6.39 and s.e.m. (df,18): 0.063.

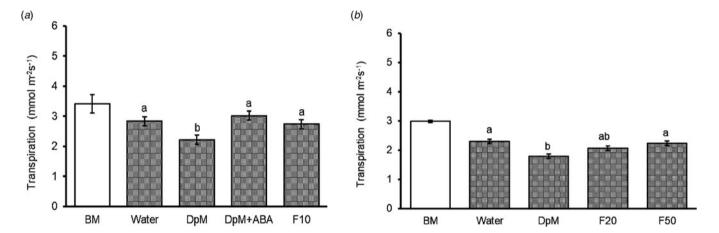


Figure 4. Spray type effects on wheat transpiration under progressive drought in (a) spring (P < 0.001) at GS75 and (b) summer (P = 0.001), at GS73. DpM, DpM + ABA, F10, F20 and F50 stand for di-1-p-menthene, a mixture of di-1-p-menthene and exogenous abscisic acid and fluridone concentrations at 10, 20 and 50  $\mu$ M, respectively. Different letters indicate significant differences between spray treatments (Tukey test; P < 0.05). BM indicates the benchmark plots which were fully irrigated throughout and were not included as treatments in the ANOVA. Measurements in summer were taken twice, at GS54 and GS73 (see Figs SI-4 and SI-5 in supplementary information).

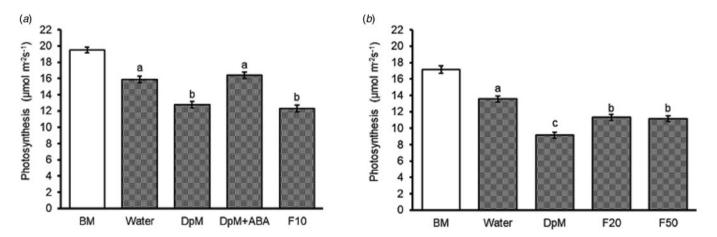


Figure 5. Spray type effects on wheat net photosynthesis under progressive drought in (a) spring (P<0.001) at GS 75 and (b) summer (P<0.001) at GS73. DpM, DpM + ABA, F10, F20 and F50 stand for di-1-p-menthene, a mixture of di-1-p-menthene and abscisic acid and fluridone concentrations at 10, 20 and 50  $\mu$ M, respectively. Error bars are common standard errors of means from the ANOVA table. Different letters indicate significant differences between spray treatments (Tukey test; P<0.05). BM indicates the benchmark plots which were fully irrigated throughout and were not included as treatments in the ANOVA.

**Table 1.** Spray type effects on wheat under progressive drought for number of fertile tillers per plant and fertile spike density

Season			Fertile tillers per plant	Fertile spike density (per m²)
Spring	Benchmark		1.77	895.8
	Treatments	Water	0.65 <sup>a</sup>	416.0 <sup>a</sup>
		DpM	1.09 <sup>b</sup>	607.0 <sup>b</sup>
		F10	0.90 <sup>ab</sup>	488.5 <sup>a</sup>
		DpM + ABA	0.96 <sup>ab</sup>	438.0 <sup>a</sup>
	P value		0.012	<0.001
	s.e.m. (df, 12)		0.076	2.50
Summer	Benchmark		1.48	631.3
	Treatments	Water	0.23 <sup>a</sup>	298.9 <sup>a</sup>
		DpM <sup>1</sup>	0.42 <sup>c</sup>	382.6 <sup>b</sup>
		F20	0.38 <sup>bc</sup>	342.5 <sup>ab</sup>
		F50	0.29 <sup>ab</sup>	332.9 <sup>ab</sup>
	P value		<0.001	0.017
	s.e.m. (df, 21)		0.026	15.88

 $^1$ DpM, DpM + ABA, F10, F20 and F50 stand for di-1-p-menthene, a mixture of di-1-p-menthene and abscisic acid and fluridone concentrations at 10, 20 and 50 μM, respectively. Different letters indicate significant differences between spray treatments (Tukey test; P < 0.05). Benchmark plots were fully irrigated throughout and were not included as treatments in the ANOVA.

but the number of grains per spike was not significantly different between treatments (results not shown), however, there were much fewer tertiary tillers. Only a few plots had plants with secondary tillers in summer. In both seasons, application of DpM improved the number of tillers per plant (75%), fertile spike density (37%), number of grains per m<sup>2</sup> (26%) and grain yield (27%),

relative to the water-sprayed plants, averaged across the two seasons. DpM also improved the number of grains per spike in main stems (20%) in summer only. The only yield component significantly improved with a spray type other than DpM was the number of tillers per plant, which was higher in summer, with F20. Overall, the effects of fluridone on grain yield and yield components were negligible.

#### Regression analysis

Figure 6 summarizes the significant associations between spike ABA and yield and yield components. The associations between transpiration and yield components were also significant (Fig. 7). The similarity of the associations between spike ABA and yield and yield components on one hand, and transpiration and yield and yield components on the other reflects the collinearity between these explanatory variates. TGW was left out of the regression analysis, because it was not significant. Grain number per spike was also left out of the regression analysis, being significant only in summer. Overall, both spike ABA concentration and transpiration showed significant negative associations with tillers per plant, fertile spike density, grains per m² and yield per ha.

#### **Discussion**

In the current study, a film antitranspirant (di-1-*p*-menthene), applied to droughted spring wheat during flag leaf emergence (GS37), was effective in reducing the endogenous ABA concentration and improving yield. The application of a film antitranspirant was effective in mitigating the impact of terminal drought on yield in both seasons. In each season, yield improvement was associated with decreased spike ABA, lower transpiration and improved water status (measured in summer only) during the reproductive growth stage. The use of an ABA inhibitor produced varied results, but overall had no significant impact

Table 2. Spray type effects on wheat under progressive drought for number of grains per spike of primary tillers (T1), number of grains per spike of main stems (MS) and thousand grain weight

Season			Grains per spike (T1)	Grains per spike (MS)	Thousand grain weight (g)
Spring	Benchmark		37.8	37.9	37.3
	Treatments	Water	29.2ª	41.2 <sup>a</sup>	43.7 <sup>a</sup>
		DpM <sup>1</sup>	32.1 <sup>a</sup>	41.5 <sup>a</sup>	44.4 <sup>a</sup>
		F10	30.4 <sup>a</sup>	43.2 <sup>a</sup>	44.7 <sup>a</sup>
		DpM + ABA	30.8 <sup>a</sup>	41.6 <sup>a</sup>	44.5 <sup>a</sup>
	P value		0.833	0.643	0.604
	s.e.m. (df, 12)		2.22	1.19	0.53
Summer	Benchmark		29.60	35.0	32.5
	Treatments	Water	26.4 <sup>a</sup>	30.2 <sup>a</sup>	37.4 <sup>a</sup>
		DpM	24.7 <sup>a</sup>	36.1 <sup>b</sup>	36.6ª
		F20	28.6ª	33.4 <sup>ab</sup>	36.1 <sup>a</sup>
		F50	27.9 <sup>a</sup>	32.9 <sup>ab</sup>	38.2ª
	P value		0.630	0.017	0.060
	s.е.м.(df, 21)		2.23	1.19	0.54

<sup>&</sup>lt;sup>1</sup>DpM, DpM + ABA, F10, F20 and F50 stand for di-1-*p*-menthene, a mixture of di-1-*p*-menthene and abscisic acid and fluridone concentrations at 10, 20 and 50 μM, respectively. Different letters indicate significant differences between spray treatments (Tukey test; *P* < 0.05). Benchmark plots were fully irrigated throughout and were not included as treatments in the ANOVA.

**Table 3.** Spray type effects on wheat under progressive drought for number of grains per m<sup>2</sup> and yield per ha (tonnes)

Season			Grains per m²	Yield (tonnes per ha)
Spring	Benchmark		39 734	10.50
	Treatments	Water	12 276a	6.05 <sup>a</sup>
		DpM <sup>1</sup>	15 492b	7.99 <sup>b</sup>
		F10	14 679ab	7.15 <sup>a</sup>
		DpM + ABA	12 254a	6.32 <sup>a</sup>
	P value		0.015	0.012
Summer	Benchmark		22 787	6.47
	Treatments	Water	9906a	3.74 <sup>a</sup>
		DpM	12 423b	4.57 <sup>b</sup>
		F20	9870a	3.56 <sup>a</sup>
		F50	10 099a	3.85 <sup>ab</sup>
	P value		0.003	0.012

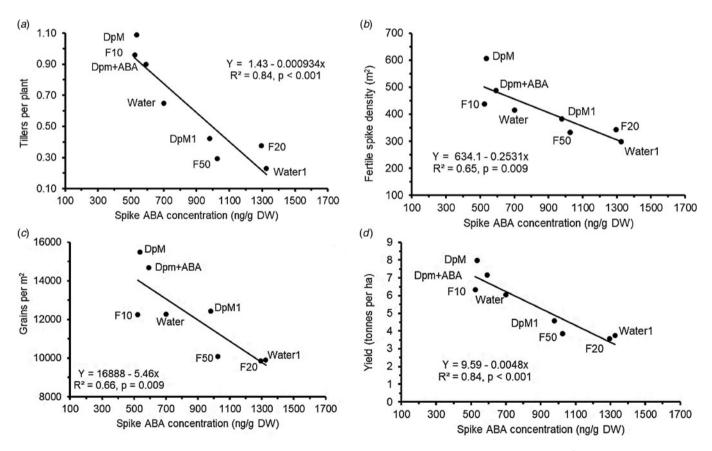
<sup>1</sup>DpM, DpM+ABA, F10, F20 and F50 stand for di-1-*p*-menthene, a mixture of di-1-*p*-menthene and abscisic acid and fluridone concentrations at  $10\,\mu\text{M}$ ,  $20\,\mu\text{M}$  and  $50\,\mu\text{M}$ , respectively. Different letters indicate significant differences between spray treatments (Tukey test; *P*<0.05). Benchmark plots were fully irrigated throughout and were not included as treatments in the ANOVA.

on yield despite a similar reduction in spike ABA. The results confirm that yield under drought can be increased using an antitranspirant (Weerasinghe *et al.*, 2016) and that this yield increase is in part due to improved spike fertility, but suggest that the increased fertility is not solely dependent on reduced spike ABA. Furthermore, the observed improvement in spike fertility is not exclusively contingent on the downregulation of spike ABA concentration.

#### Drought treatments and drought impacts

Although drought has damaging effects at any growth stage, reproductive-stage water deficit has the worst impact (Yu et al., 2019). Drought-induced ABA accumulation in anthers represses pollen development (Ji et al., 2011; Bheemanahalli et al., 2020). Mediterranean-type drought was successfully simulated in both spring and summer rain shelter experiments, with no additional irrigation following pre-planting flooding. The level of drought achieved through progressive soil drying was sufficient to induce terminal water deficit stress. Some of the soil moisture readings in summer were below the PWP, suggesting excessive drought, but all readings remained within the target range given the precision of the instruments used.

Averaged across the two experiments, drought stress reduced grain yield by 42% for the droughted plots compared to the



**Figure 6.** Regression analysis of wheat spike abscisic acid (ABA) concentration with (a) tillers per plant, (b) fertile spike density, (c) grains per  $m^2$  and (d) grain yield. Plants were grown under progressive drought and treated with different spray types. Data combines results from experiments performed in spring and summer. Water, DpM, DpM + ABA and F10, stand for spring water spray, di-1-p-menthene, a mixture of di-1-p-menthene, exogenous abscisic acid and fluridone at  $10 \,\mu$ M; Water1, DpM1, F20 and F50, stand for summer water spray, di-1-p-menthene and fluridone at  $20, 50 \,\mu$ M, respectively.

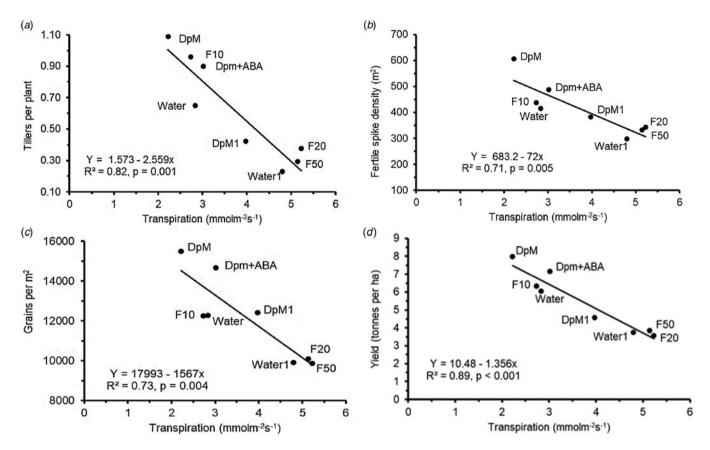


Figure 7. Relationship between tillers per plant (a), fertile spike density (b), grains per m² (c) and grain yield (d) and transpiration of wheat under progressive drought treated with different spray types. Data combines results from experiments performed in spring and summer. Water, DpM, DpM+ABA and F10, stand for spring Water spray, di-1-p-menthene, a mixture of di-1-p-menthene and exogenous abscisic acid, and fluridone at 10 μM; Water1, DpM1, F20 and F50, stand for summer water spray, di-1-p-menthene and fluridone at 20 50 μM, respectively.

fully irrigated benchmark plots. This is comparable to the yield reduction seen when rainfed wheat is grown in marginal areas (Monneveux et al., 2012; Farooq et al., 2014; Figueroa-Bustos et al., 2020). The RWC results ( $\approx$  80% RWC at GS73 in the watersprayed plots) are also consistent with moderate to severe drought values observed in other studies (e.g., Ghulam et al., 2020; Sharma et al., 2023). By physically blocking stomata and suppressing transpiration, DpM significantly increased RWC ( $\approx$  86% RWC at GS73 in the DpM plots). Improved plant water status under drought conditions is desirable for sustaining plant metabolism especially during reproductive growth (Farooq et al., 2009; Kettani et al., 2023). This is consistent with past studies in which film antitranspirants were used to improve plant water status at the reproductive stage (Weerasinghe et al., 2016; Mphande et al., 2020).

#### Drought, di-1-p-menthene and gas exchange

Drought stress downregulates both transpiration and photosynthesis (Maghsoudi *et al.*, 2016). In droughted crops, the objective of applying antitranspirants is to protect the sensitive reproductive growth stages by further reducing transpirational water loss (Faralli *et al.*, 2016). Regardless of the mode of action, antitranspirants suppress both transpiration and photosynthesis, in the case of DpM, this is achieved by physically blocking stomata (Mphande *et al.*, 2020). Antitranspirant application also reduces gas exchange, but in certain cases has been shown to mitigate

drought stress despite the inhibiting effects on photosynthesis (Xiang et al., 2023). Here, drought reduced transpiration by 20% and photosynthesis by 20% on average compared to the benchmark plots. Di-1-p-menthene further inhibited both transpiration and photosynthesis by 21 and 26%, respectively. Despite the considerable inhibition of photosynthesis, reduced transpiration with DpM during the reproductive growth stage drought was associated with higher yields, in agreement with past research (e.g., in wheat [Abdullah et al., 2015] and rapeseed oil [Xiang et al., 2022]).

Under progressive drought, reduced transpiration can be beneficial for maintaining plant development and yield (Faralli et al., 2016; Mphande et al., 2022). This is corroborated by the regression analysis as transpiration was negatively associated with yield and most of the yield components under drought stress conditions. This suggests that the positive linear relationship between transpiration and grain yield (Acevedo et al., 2002; Velazquez et al., 2017; Vadez et al., 2021) under well-watered conditions does not hold under prolonged drought stress, as Siahpoosh and Dehghanian, (2012) observed in wheat. This is in part because some photosynthesis is retained even with closed stomata, as stomatal closure does not account for all of the drought-induced inhibition of photosynthesis (Saud et al., 2016). Generally, under water-limited soil conditions, reducing transpiration to conserve water for reproductive processes is a desirable drought tolerance trait (Kholova et al., 2010; Sinclair et al., 2017), e.g., a maize genotype with a transpiration-limiting

trait under drought stress improved yield by 6.5% (Gaffney et al., 2015).

Drought, di-1-p-menthene, exogenous abscisic acid and spike abscisic acid

The DpM + ABA treatment was designed to replicate the positive impacts of DpM on water status while retaining high ABA levels comparable to that of the droughted control plants. However, the treatment did not significantly increase ABA, which was intermediary between the droughted control and the DpM spray. Combining DPM with exogenous ABA (the DpM + ABA treatment) eliminated any significant benefit to yield due to DpM. Under progressive drought, Mphande *et al.* (2022) observed that exogenous ABA was ineffective in increasing spike ABA concentration; although it consistently increased the accumulation of the hormone in well-watered plants. Once ABA reaches an upper limit, negative feedback mechansims prevent its further accumulation (Liu *et al.*, 2016).

The levels of spike ABA in the spring experiment for the current study were slightly higher than what Mphande et al. (2021) reported in an experiment also established in spring (e.g., for the water-sprayed treatment 700 ng/gDW with sampling at GS68 against just below 569 ng/gDW with sampling at GS55, respectively). However, the concentration in the summer experiment for the same treatment was much higher, being 1325 ng/ gDW. These differences can be attributed to growth stage and seasonal effects. It is known that endogenous ABA increases during grain filling to enhance senescence and remobilization of watersoluble carbohydrates stored in stems and leaf sheafs (Kondhare et al., 2015; Mphande et al., 2016; Zhang et al., 2020). The findings in the current study are consistent with past reports, which also linked elevated endogenous ABA to reduced crop productivity (e.g., suppression of seed set and grain yield in maize [Setter et al., 2001; Xu et al., 2023]; and wheat [Saini and Aspinall, 1982; Westgate et al., 1996]; and abortion of reproductive organs in chickpeas [Pang et al., 2017]). Wheat genotypes that are drought-tolerant prevent spike ABA accumulation under drought conditions through repression of ABA biosynthesis genes and upregulation of catabolic genes (Ji et al., 2011). The regression analysis in the current study supports these reports, as elevated ABA, induced by drought stress, was negatively associated with fertile tillers per plant, fertile spike density and grain number per m<sup>2</sup>, which are the foundation of grain yield. Nonetheless, the regression analysis figures suggest that overall, the spike ABA concentration was not the sole or key factor in determining yield formation, as inhibition of ABA with fluridone did not significantly improve yield. This implies that yield improvement with antitranspirant application under drought conditions is not solely dependent on reducing the damaging effects of elevated spike ABA.

#### Drought, di-1-p-menthene, fluridone and spike ABA

ABA-inhibitors can be used to counteract plant stress responses that are driven by ABA. Typically, soil drying induces increased ABA biosynthesis, which causes stomatal closure allowing plants to conserve water (Saradadevi *et al.*, 2014). Fluridone, an aquatic herbicide whose mode of action involves the inhibition of chlorophyll and carotenoid biosynthesis (Caudill *et al.*, 2019), inhibits ABA biosynthesis, interfering with the plant's ability to close the stomata, so that when drought occurs the plant water status

declines, (Kondhare et al., 2014; Vysotskaya et al., 2018; Zou et al., 2018). Fluridone is widely used in research where inhibition of ABA biosynthesis is desired (Zou et al., 2018). For example, fluridone has been found to downregulate endogenous ABA in wheat (Yang, et al., 2006); increase transpiration rates in rice (Hsu and Kao, 2005) and peanuts (Liu et al., 2010); and reduce RWC in maize (Zhang et al., 2012) and rice (Wei et al., 2015). In the current study, the highest concentration of fluridone (F50) significantly reduced ABA and increased transpiration, however, no increase was seen in RWC and there was no significant change in yield or yield components.

Suppression of photosynthetic activity and curtailing of the accumulation of spike ABA were common to both fluridone and DpM, but only DpM improved water status and yield. This suggests that the improved water status during grain development is the more important mechanism in mitigating yield losses under drought. The regression curves show that yield was negatively associated with both spike ABA and transpiration. Indeed, reduction in endogenous ABA concentration can only come with improved plant water status resulting from decreased transpiration, which conserves plant water (Oyedeji, 2024). It is not surprising that ABA and transpiration were correlated in this study. Reduced transpiration with DpM was expected to drive a reduction in ABA concentration in droughted plants. In a study conducted by Faralli et al. (2016), involving drought-affected rapeseed plants sprayed with a foliar antitranspirant, it was noted that a reduction in transpiration coincided with an improvement in the plant water potential. Consequently, it can be anticipated that the improvement in plant water status results in the breakdown of endogenous ABA. This sequential relationship is underscored by the fact that the elevation in plant water potential acts as the trigger for the decline in ABA concentration, as shown by Davies et al. (2005) and Rossdeutsch et al. (2016). The strong collinearity (r = 0.93) between spike ABA and transpiration observed is further evidence of the close relationship between these variables.

Under ideal soil moisture conditions, the rate of transpiration is positively correlated with biomass accumulation but not under water deficit when higher water use efficiency becomes more important (Velazquez et al., 2017; Vadez et al., 2021; Saudy et al., 2023). Reduced stomatal conductance mediated through an increase in drought-induced ABA (Lee and Luan, 2012) contributes to improving the intrinsic water use efficiency (Sikder et al., 2015). The application of an ABA inhibitor under drought conditions would be expected to increase transpiration and overtime reduce water content (Dodd, 2013; Schippers et al., 2015). Application of fluridone did not consistently alter transpiration or plant water status, however at the highest concentration it was associated with a reduction in water content. It is likely that high residual ABA levels or the restricted water supply limited the potential for increased transpiration in this case (despite the reduction in ABA).

#### Drought, di-1-p-menthene and yield

Application of DpM, which was associated with reduced spike ABA and transpiration, improved grain yield by 27%, averaged for the experiments. This is comparable to Mphande *et al.* (2021) who found that DpM improvement of grain yield was correlated with reduced endogenous ABA. Many previous studies have shown that DpM improves grain yield of droughted wheat. The reported percentage improvements vary (e.g., 30%)

(Abdullah *et al.*, 2015), 42% (Kettlewell and Holloway, 2010), 29% (Mphande *et al.*, 2021) and 10% (Weerasinghe *et al.*, 2016)). In the current study, DpM significantly improved grain yield by 27% (average for the two experiments) compared to the control (water-sprayed) treatment.

Agronomically, DpM improvement of yield was achieved through gains in the number of grain-bearing tillers per plant, fertile spike density and grain number per m<sup>2</sup>. Under given environmental conditions, the grain number per spike declines with increasing plant density beyond the optimum (Li et al., 2016). There was limited evidence that DpM improved grain number per spike, as this only occurred in main stem spikes in the summer experiment. In three of the previous field experiments, which were all established in spring, DpM did not have a significant effect on grain number per spike. This suggests that DpM does not have a large mitigative effect on meiotic-stage drought, which influences grain number per spike (Westgate et al., 1996; Ji et al., 2011). Therefore, grain number per spike may be a less important trait in the DpM amelioration of drought in spring wheat. Di-1-p-menthene was associated with a significantly higher number of grain-bearing tillers per plant, fertile spike density and grain number per m<sup>2</sup>. Severe drought coinciding with reproductive development is known to induce abortion of flowering heads due to elevated ABA (Pang et al., 2017), undermining fertile spike density (Katerji et al., 2009). Reproductive development phase is bounded by end of vegetative development, which is marked by floral initiation, and anthesis (Slafer et al., 2015). Some of the key processes in between are spikelet morphogenesis, spike growth and differentiation of floret primordia into florets (Sreenivasulu and Schnurbusch, 2012; Gol et al., 2017). Specific timings of these events can be found in Mphande et al. (2021). It is also known that drought stress during these reproductive phases in wheat shortens the growth cycle; and decreases the number of spikes per m<sup>2</sup> and grain yield (Day and Intalap, 1970). Considering the current study and the findings of Mphande et al. (2021), it is plausible to suggest that DpM amelioration of drought in spring wheat is connected to spike morphogenesis and fertility. This effect is mediated directly via improved plant water status and perhaps indirectly by ABA levels

The current study demonstrates the potential of DpM as a drought mitigation technique that can contribute significantly to reducing yield losses in spring wheat in Mediterranean-type climates and semi-arid regions where drought events are predictable. For the cost-benefit analysis of using DpM to improve yield of droughted spring wheat, see the supplementary information file.

#### Conclusion

The current study examined drought-induced yield losses by manipulating water status and ABA levels using a film antitranspirant, exogenous ABA, and fluridone and showed that di-1-p-menthene and fluridone had similar effects on spike ABA but opposing effects on transpiration. Regression analysis highlighted the importance of manipulating both spike ABA and transpiration in explaining grain yield under water deficit stress. Di-1-p-menthene decreased transpiration and improved grain yield, while fluridone increased transpiration but with no effect on yield, emphasizing the need to reduce both spike ABA and transpiration for improved grain yield in droughted spring wheat. The study suggests that amelioration of drought stress

with di-1-p-menthene in spring wheat is primarily mediated through transpirational water loss with secondary effects on the accumulation of spike ABA.

**Supplementary material.** The supplementary material for this article can be found at  $\frac{https://doi.org/10.1017/S0021859624000157}$ 

**Acknowledgements.** We thank Telford Seventh-Day Adventist Church for helping with manually counting hundreds of envelopes of grain for determining number of grains per spike and thousand grain weight. We also thank Dominic Scicchitano of the Miller Chemical and Fertilizer Corp. for free supplies of di-1-p-menthene. We also thank technical staff at Harper Adams University for assistance rendered in various ways. This work was based on the PhD thesis of the first author: *The Role of Di-1-p-menthene and Drought Signalling in Yield Formation in Spring Wheat*, Wiza Mphande, 2021, Ph.D. thesis, Harper Adams University, UK.

**Author contributions.** PK conceived this research. WM, AF, LV, IG and PK designed the research. WM conducted experiments. WM analysed data. WM wrote the manuscript. PK, AF, LV and IG assisted in reading and correcting the manuscript.

**Funding statement.** There was no funding exclusively targeted to support this research, rather the work was supported as part of the sponsorship by the Commonwealth Scholarship Commission, UK, awarded to Wiza Mphande.

**Competing interests.** The authors declare that they have no competing financial interests or personal relationships that could have appeared to influence the production of this work.

Ethical standards. Not applicable.

**Availability of data and material.** All data generated and analysed in support of the findings of this research have been included in this published article and its associated supplementary information file.

#### References

Abdullah AS, Aziz MM, Siddique KHM and Flower KC (2015) Film antitranspirants increase yield in drought stressed wheat plants by maintaining high grain number. Agricultural Water Management 159, 11–18.

Acevedo E, Silva P and Silva H (2002) Wheat growth and physiology. In Curtis BC, Rajaram S and Macpherson HG (eds), *Bread Wheat: Improvement and Production*, 30th Edn. Rome: FAO, pp. 1–30.

Allen MM and Allen DJ (2021) Acetic acid is a low cost antitranspirant that increases begonia survival under drought stress. Scientia Horticulturae 287, 110257.

Bezner Kerr R, Hasegawa T, Lasco R, Bhatt I, Deryng D, Farrell A, Gurney-Smith H, Ju H, Lluch-Cota S, Meza F and Nelson G (2022) Food, fibre and other ecosystem products. In Pörtner HO, Roberts DC, Adams H, Adler C, Aldunce P, Ali E, Begum RA, Betts R, Kerr RB, Biesbroek R and Birkmann J (eds), Climate Change 2022 – Impacts, Adaptation and Vulnerability. Cambridge, UK and New York: Cambridge University Press, pp. 713–906.

Bheemanahalli R, Impa SM, Krassovskaya I, Vennapusa AR, Gill KS, Obata T and Jagadish SVK (2020) Enhanced N-metabolites, ABA and IAA-conjugate in anthers instigate heat sensitivity in spring wheat. *Physiologia Plantarum* **169**, 501–514.

Carter AY, Hawes MC and Ottman MJ (2019) Drought-tolerant barley: I. Field observations of growth and development. *Agronomy* 9, 221.

Caudill J, Jones AR, Anderson L, Madsen JD, Gilbert P, Shuler S and Heilman MA (2019) Aquatic plant community restoration following the long-term management of invasive *Egeria densa* with fluridone treatments. *Management of Biological Invasions* 10, 473–485.

Correia MJ, Rodrigues ML, Ferreira MI and Pereira JS (1997) Diurnal change in the relationship between stomatal conductance and abscisic acid in the xylem sap of field-grown peach trees. *Journal of Experimental Botany* 48, 1727–1736.

Daryanto S, Wang L and Jacinthe PA (2017) Global synthesis of drought effects on cereal, legume, tuber and root crops production: a review. Agricultural Water Management 179, 18–33.

- Davies WJ, Kudoyarova G and Hartung W (2005) Long-distance ABA signaling and its relation to other signaling pathways in the detection of soil drying and the mediation of the plant's response to drought. *Journal of Plant Growth Regulation* 24, 285–295.
- Day AD and Intalap S (1970) Some effects of soil moisture stress on the growth of wheat (*Triticum aestivum* L. em Thell.). Agronomy Journal 62, 27–29.
- de Godoi RG and Kettlewell PS (2023) Applying sunflower oil to rapeseed plants reduces water loss. *Journal of the Science of Food and Agriculture* 103, 7941–7943.
- Dodd IC (2013) Abscisic acid and stomatal closure: a hydraulic conductance conundrum? New Phytologist 197, 6–8.
- Dong B, Zheng X, Liu H, Able JA, Yang H, Zhao H, Zhang M, Qiao Y, Wang Y and Liu M (2017) Effects of drought stress on pollen sterility, grain yield, abscisic acid and protective enzymes in two winter wheat cultivars. Frontiers in Plant Science 8, 1–14.
- Faralli M, Grove IG, Hare MC, Boyle RD, Williams KS, Corke FMK and Kettlewell PS (2016) Canopy application of film antitranspirants over the reproductive phase enhances yield and yield-related physiological traits of water-stressed oilseed rape (Brassica napus). Crop and Pasture Science 67, 751-765
- Farooq M, Wahid A, Kobayashi N, Fujita D and Basra SMA (2009) Plant drought stress: effects, mechanisms and management. Agronomy for Sustainable Development 29, 185–212.
- Farooq M, Hussain M and Siddique KHM (2014) Drought stress in wheat during flowering and grain-filling periods. Critical Reviews in Plant Sciences 33, 331–349.
- Figueroa-Bustos V, Palta JA, Chen Y, Stefanova K and Siddique KHM (2020) Wheat cultivars with contrasting root system size responded differently to terminal drought. *Frontiers in Plant Science* 11, 1–12.
- Gaffney J, Schussler J, Loffler C, Cai W, Paszkiewicz S, Messina C, Groeteke J, Keaschall J and Cooper M (2015) Industry-scale evaluation of maize hybrids selected for increased yield in drought-stress conditions of the US corn belt. Crop Science 55, 1608–1618.
- Ghulam H, Ahmed M, Zeng Y, Yang X, Arslan H, Zeeshan M, Shahid CM, Ikram K, Ullah A, Mohammed S and Alghanem S (2020) Conferring drought-tolerant wheat genotypes through morpho-physiological and chlorophyll indices at seedling stage. Saudi Journal of Biological Sciences 27, 2116–2123.
- **Gol L, Tome F and Von Korff M** (2017) Floral transitions in wheat and barley: interactions between photoperiod, abiotic stresses, and nutrient status. *Journal of Experimental Botany* **68**, 1399–1410.
- Grassi G, Ripullone F, Borghetti M, Raddi S and Magnani F (2009)

  Contribution of diffusional and non-diffusional limitations to midday depression of photosynthesis in *Aarbutus unedo* L. *Trees Structure and Function* 23, 1149–1161.
- **Hsu YT and Kao CH** (2005) Abscisic acid accumulation and cadmium tolerance in rice seedlings. *Physiologia Plantarum* **124**, 71–80.
- Javan M, Tajbakhsh M and Mandoulakani BA (2013) Effect of antitranspirants application on yield and yield components in soybean (Glycine max L.) under limited irrigation. Journal of Applied Biological Sciences 7, 70–74.
- Ji X, Dong B, Shiran B, Talbot MJ, Edlington JE, Hughes T, White RG, Gubler F and Dolferus R (2011) Control of abscisic acid catabolism and abscisic acid homeostasis is important for reproductive stage stress tolerance in cereals. *Plant Physiology* 156, 647–662.
- Katerji N, Mastrorilli M, van Hoorn JW, Lahmer FZ, Hamdy A and Oweis T (2009) Durum wheat and barley productivity in saline-drought environments. European Journal of Agronomy 31, 1–9.
- Kettani R, Ferrahi M, Nabloussi A, Ziri R and Brhadda N (2023) Water stress effect on durum wheat (*Triticum durum* Desf.) advanced lines at flowering stage under controlled conditions. *Journal of Agriculture and Food Research* 14, 100696.
- Kettlewell PS and Holloway JR (2010) Connecting developmental and process physiology to improve yield of droughted wheat with a film antitra nspirant. *Aspects of Applied Biology* **105**, 23–24.

Kettlewell PS, Heath WL and Haigh IM (2010) Yield enhancement of droughted wheat by film antitranspirant application: rationale and evidence. Agricultural Sciences 01, 143–147.

- Kholova J, Hash CT, Kakkera A, Koova M and Vadez V (2010) Constitutive water-conserving mechanisms are correlated with the terminal drought tolerance of pearl millet [Pennisetum glaucum (L.) R. Br.]. Journal of Experimental Botany 61, 369–377.
- Kociecka J, Liberacki D and Strozecki M (2023) The role of antitranspirants in mitigating drought stress in plants of the grass family (Poaceae) – a review. Sustainability 15. 9165.
- Kondhare KR, Hedden P, Kettlewell PS, Farrell AD and Monaghan JM (2014) Use of the hormone-biosynthesis inhibitors fluridone and paclobutrazol to determine the effects of altered abscisic acid and gibberellin levels on pre-maturity  $\alpha$ -amylase formation in wheat grains. *Journal of Cereal Science* **60**, 210–216.
- Kondhare KR, Farrell AD, Kettlewell PS, Hedden P and Monaghan JM (2015) Pre-maturity  $\alpha$ -amylase in wheat: the role of abscisic acid and gibberellins. *Journal of Cereal Science* **63**, 95–108.
- Lamin-Samu AT, Farghal M, Ali M and Lu G (2021) Morpho-physiological and transcriptome changes in tomato anthers of different developmental stages under drought stress. Cells 10, 1809.
- Lee SC and Luan S (2012) ABA signal transduction at the crossroad of biotic and abiotic stress responses. *Plant, Cell and Environment* **35**, 53–60.
- Li Y, Cui Z, Ni Y, Zheng M, Yang D, Jin M, Chen J, Wang Z and Yin Y (2016) Plant density effect on grain number and weight of two winter wheat cultivars at different spikelet and grain positions. *PLoS ONE* 11, 1–15.
- Liu X, Peng K, Wang A, Lian C and Shen Z (2010) Cadmium accumulation and distribution in populations of *Phytolacca americana* L. and the role of transpiration. *Chemosphere* 78, 1136–1141.
- Liu S, Li L, Li M, Su L, Ge K, Li L, Li X and Liu X (2016) Negative feedback regulation of ABA biosynthesis in peanut (*Arachis hypogaea*): a transcription factor complex inhibits AhNCED1 expression during water stress. *Scientific Reports* 6, 1–11.
- Maghsoudi K, Emam Y and Pessarakli M (2016) Effect of silicon on photosynthetic gas exchange, photosynthetic pigments, cell membrane stability and relative water content of different wheat cultivars under drought stress conditions. *Journal of Plant Nutrition* 39, 1001–1015.
- Makhlouf BS, Khalil SR and Saudy HS (2022) Efficacy of humic acids and chitosan for enhancing yield and sugar quality of sugar beet under moderate and severe drought. *Journal of Soil Science and Plant Nutrition* 22, 1676–1691.
- Moeller C and Rebetzke G (2017) Performance of spring wheat lines nearisogenic for the reduced-tillering 'tin' trait across a wide range of water-stress environment-types. Field Crops Research 200, 98–113.
- Monneveux P, Jing R and Misra SC (2012) Phenotyping for drought adaptation in wheat using physiological traits. Frontiers in Physiology 3, 1–12.
- Mphande W, Nicolas ME, Seneweera S, Bahrami H and Bbebe N (2016)

  Dynamics and contribution of stem water-soluble carbohydrates to grain yield in two wheat lines contrasted under drought and elevated CO<sub>2</sub> conditions. *International Journal of Agricultural Policy and Research* 4, 117–127.
- Mphande W, Kettlewell PS, Grove IG and Farrell AD (2020) The potential of antitranspirants in drought management of arable crops: a review. *Agricultural Water Management* 236, 106143.
- Mphande W, Farrell AD, Grove IG, Vickers LH and Kettlewell PS (2021) Yield improvement by antitranspirant application in droughted wheat is associated with reduced endogenous abscisic acid concentration. Agricultural Water Management 244, 106528.
- Mphande W, Farrell AD, Grove IG, Vickers LH and Kettlewell PS (2022) Metabolic and film antitranspirants both reduce drought damage to wheat yield despite having contrasting effects on leaf ABA. *Journal of Agronomy and Crop Science* 208, 143–157.
- Mphande W, Farrell AD and Kettlewell PS (2023) Commercial uses of antitranspirants in crop production: a review. *Outlook on Agriculture* 52, 3–10.
- Mullan D and Pietragalla J (2012) Leaf relative water content. In Pask A, Pietragalla J and Mullan D (eds), *Physiological Breeding II: A Field Guide to Wheat Phenotyping*. Mexico, DF: CIMMYT, pp. 25–27.
- Ouerghi F, Ben-Hammouda M, Teixeira Da Silva JA, Albouchi A, Bouzaien G, Aloui S, Cheikh-M'hamed H and Nasraoui B (2014) The

- effects of vapor gard on some physiological traits of durum wheat and barley leaves under water stress. *Agriculturae Conspectus Scientificus* **79**, 261–267.
- Oyedeji S (2024) Plant adaptations in dry tropical biomes: an ecophysiological perspective. In Tripathi S, Bhadouria R, Srivastava P, Singh R and Devi RS (eds), *Ecophysiology of Tropical Plants*. Boca Raton, Florida: CRC Press, pp. 3–14.
- Ozturk A, Erdem E, Aydin M and Karaoglu MM (2021) The effects of drought after anthesis on the grain quality of bread wheat depend on drought severity and drought resistance of the variety. Cereal Research Communications 50, 105–116.
- Pang J, Turner NC, Khan T, Du Y, Xiong J, Colmer TD, Devilla R, Stefanova K and Siddique KHM (2017) Response of chickpea (Cicer arietinum L.) to terminal drought: leaf stomatal conductance, pod abscisic acid concentration, and seed set. Journal of Experimental Botany 68, 1973–1985.
- Rossdeutsch L, Edwards E, Cookson SJ, Barrieu F, Gambetta GA, Delrot S and Ollat N (2016) ABA-mediated responses to water deficit separate grapevine genotypes by their genetic background. BMC Plant Biology 16, 1–15.
- Saini HS and Aspinall D (1982) Abnormal sporogenesis in wheat (*Triticum aestivum* L.) induced by short periods of high temperature. *Annals of Botany* 49, 835–846.
- Saradadevi R, Bramley H, Siddique KHM, Edwards E and Palta JA (2014) Contrasting stomatal regulation and leaf ABA concentrations in wheat genotypes when split root systems were exposed to terminal drought. Field Crops Research 162, 77–86.
- Sattar A, Sher A, Ijaz M, Ullah MS, Ahmad N and Umar UUD (2020) Individual and combined effect of terminal drought and heat stress on allometric growth, grain yield and quality of bread wheat. *Pakistan Journal of Botany* 52, 405–412.
- Saud S, Yajun C, Fahad S, Hussain S, Na L, Xin L and Alhussien SAAFE (2016) Silicate application increases the photosynthesis and its associated metabolic activities in Kentucky bluegrass under drought stress and post-drought recovery. *Environmental Science and Pollution Research* 23, 17647–17655.
- Saudy HS, Salem EM and Abd El-Momen WR (2023) Effect of potassium silicate and irrigation on grain nutrient uptake and water use efficiency of wheat under calcareous soils. Gesunde Pflanzen 75, 647-654.
- Schippers JHM, Schmidt R, Wagstaff C and Jing HC (2015) Living to die and dying to live: the survival strategy behind leaf senescence. *Plant Physiology* 169, 914–930.
- Setter TL, Flannigan BA and Melkonian J (2001) Loss of kernel set due to water deficit and shade in maize: carbohydrate supplies, abscisic acid, and cytokinins. *Crop Science* 41, 1530–1540.
- Sharma G, Brar GS and Knipfer T (2023) Leaf water relations and osmotic adjustment of Canada Western Red Spring wheat cultivars subjected to drought. *Functional Plant Biology* **50**, 1037–1046.
- Siahpoosh MR and Dehghanian E (2012) Water use efficiency, transpiration efficiency, and uptake efficiency of wheat during drought. *Agronomy Journal* 104, 1238–1243.
- Sikder S, Foulkes J, West H, De Silva J, Gaju O, Greenland A and Howell P (2015) Evaluation of photosynthetic potential of wheat genotypes under drought condition. *Photosynthetica* 53, 47–54.
- Sinclair TR, Devi J, Shekoofa A, Choudhary S, Sadok W, Vadez V, Riar M and Rufty T (2017) Limited-transpiration response to high vapor pressure deficit in crop species. *Plant Science* 260, 109–118.
- Slafer GA, Kantolic AG, Appendino ML, Tranquilli G, Miralles DJ and Savin R (2015) Genetic and environmental effects on crop development determining adaptation and yield. In Sadras VO and Calderini DF (eds), Crop Physiology: Applications for Genetic Improvement and Agronomy, 2nd edn. San Diego: Academic Press, pp. 285–319.
- **Sreenivasulu N and Schnurbusch T** (2012) A genetic playground for enhancing grain number in cereals. *Trends in Plant Science* 17, 91–101.
- Sylvester-Bradley R, Grills JP and Roebuck JF (1985) Methods for measuring cereal crops. In Tottman DR (ed.), Aspects of Applied Biology 10. Field Trials

- Methods and Data Handling. Warwick: Association of Applied Biologists, pp. 213–239.
- Tigkas D and Tsakiris G (2015) Early estimation of drought impacts on rainfed wheat yield in Mediterranean climate. *Environmental Processes* 21, 97–114.
- Vadez V, Choudhary S, Kholova J, Hash CT, Srivastava R, Kumar AA, Prandavada A and Anjaiah M (2021) Transpiration efficiency: insights from comparisons of C4 cereal species. *Journal of Experimental Botany* 72, 5221–5234.
- Velazquez L, Alberdi I, Paz C, Aguirrezabal L and Irujo GP (2017) Biomass allocation patterns are linked to genotypic differences in whole-plant transpiration efficiency in sunflower. Frontiers in Plant Science 8, 1–12.
- Vysotskaya LB, Arkhipova TN, Kudoyarova GR and Veselov SY (2018) Dependence of growth inhibiting action of increased planting density on capacity of lettuce plants to synthesize ABA. *Journal of Plant Physiology* **220**, 69–73.
- Wang HH, Qiu Y, Yu Q, Zhang Q, Xiaoyi L, Wang J, Xufeng L, Zhang Y and Yang Y (2020) Close arrangement of CARK3 and PMEIL affects ABA-mediated pollen sterility in Arabidopsis thaliana. *Plant Cell and Environment* 43, 2699–2711.
- Weerasinghe MM, Kettlewell PS, Grove IG and Hare MC (2016) Evidence for improved pollen viability as the mechanism for film antitranspirant mitigation of drought damage to wheat yield. Crop and Pasture Science 67, 137–146.
- Wei L, Wang L, Yang Y, Wang P, Guo T and Kang G (2015) Abscisic acid enhances tolerance of wheat seedlings to drought and regulates transcript levels of genes encoding ascorbate-glutathione biosynthesis. *Frontiers in Plant Science* 6, 1–11.
- Westgate ME, Passioura JB and Munns R (1996) Water status and ABA content of floral organs in drought-stressed wheat. *Australian Journal of Plant Physiology* 23, 763–772.
- Xiang J, Vickers LH, Hare MC and Kettlewell PS (2022) Evaluation of the concentration-response relationship between film antitranspirant and yield of rapeseed (*Brassica napus* L.) under drought. *Agricultural Water Management* 270, 107732.
- Xiang J, Vickers LH, Hare MC and Kettlewell PS (2023) Increasing the concentration of film antitranspirant increases yields of rapeseed under terminal drought by improving plant water status. Agricultural Water Management 284, 108350.
- Xu Y, Qian X, Li K, Zhou T, Tian Y, Yuan L, Wang Z and Yang J (2023)
  Differential roles of abscisic acid in maize roots in the adaptation to soil drought. Food and Energy Security 12, 1–15.
- Yang J, Zhang J, Liu K, Wang Z and Liu L (2006) Abscisic acid and ethylene interact in wheat grains in response to soil drying during grain filling. New Phytologist 171, 293–303.
- Yang J, Yang R, Liang X, Marshall JM and Neibling W (2023) Impact of drought stress on spring wheat grain yield and quality. Agrosystems, Geosciences and Environment 6, 1–9.
- Yu J, Jiang M and Guo C (2019) Crop pollen development under drought: from the phenotype to the mechanism. *International Journal of Molecular Sciences* 20, 1–10.
- Zadoks JC, Chang TT and Konzak CF (1974) A decimal code for the growth stages of cereals. *Weed Research* 14, 415–421.
- Zhang L, Gao M, Hu J, Zhang X, Wang K and Ashraf M (2012) Modulation role of abscisic acid (ABA) on growth, water relations and glycinebetaine metabolism in two maize (*Zea mays* L.) cultivars under drought stress. *International Journal of Molecular Sciences* 13, 3189–3202.
- Zhang P, Liu Y, Li M, Ma J, Wang C, Su J and Yang D (2020) Abscisic acid associated with key enzymes and genes involving in dynamic flux of water soluble carbohydrates in wheat peduncle under terminal drought stress. *Plant Physiology and Biochemistry* **151**, 719–728.
- Zou Z, Zou X, Zhao S, Xia C, Qian K, Wang P and Yin C (2018) Fluridone induces leaf bleaching by inhibiting pigment biosynthesis via downregulated transcription levels of pigment biosynthetic genes in rice (*Oryza sativa L.*). *Journal of Plant Growth Regulation* 37, 1385–1395.